# UNIVERSITY OF OSLO

# Data management planning

Agata Bochynska, PhD Live Handlykken Kvale, PhD

Digital Scholarship Center University of Oslo Library March 4, 2022

Materials developed as a part of the *Skills development for research data* project: <a href="https://www.ub.uio.no/english/about/projects/rdm-skills">https://www.ub.uio.no/english/about/projects/rdm-skills</a>

# Agenda

- What is a data management plan (DMP)?
- 10 rules to writing a DMP
- DMP templates
- Q&A



# The Data Management Plan (DMP)

- Is a living document that accompanies the research project
- Specifies the types of data that will be generated
- Describes how you plan to manage your data (organize, document, classify, store, license)
- Conveys whether and how the data can be shared
- Agreement between project members
- A tool to keep overview over data



# Why use a DMP?

- Comply with sponsor requirements
- Save time during and after project
- Easier to share and publish data
- Make your data reusable and reproducible
- Ensures security and quality of data
- Helps identify resource requirements, time dependencies or problems



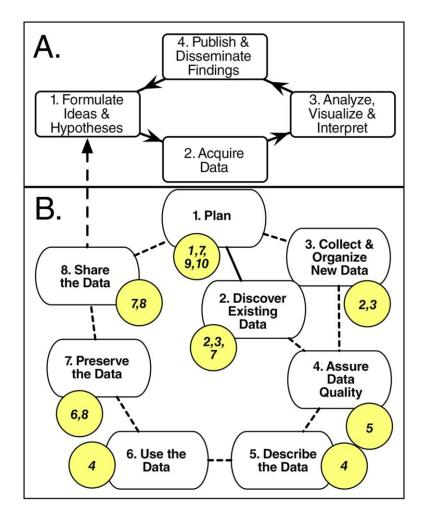
Findable Accessible Interoperable Reusable

On the control of the

# Which DMP template to choose?

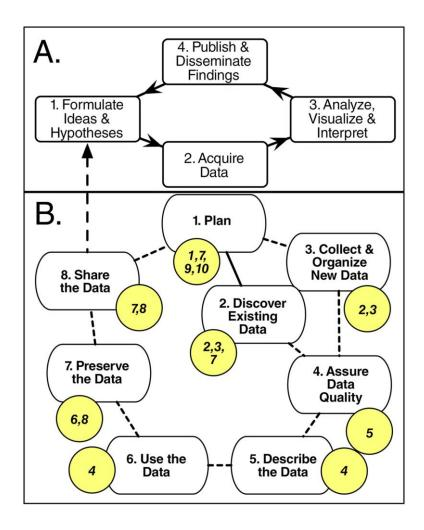
If you:	Consider using:
Want a simple and text-based template	UiO's DMP template
Have human and society data	NSD's DMP tool
Use Sigma2's resources	Sigma2's easyDMP
Have life science data	ELIXIR's template
Are working in an EU project	Digital Curation Center's DMPOnline

- 1. Determine research sponsor requirements
- 2. Identify data to be collected
- 3. Define how data will be organized
- 4. Explain how data will be documented
- 5. Describe how quality will be maintained
- 6. Develop a strong storage and preservation strategy
- 7. Define project's data policies
- Describe how data will be disseminated
- 9. Assign roles and responsibilities
- 10. Prepare a realistic budget



### 1. Determine research sponsor requirements

- Identify data to be collected
- 3. Define how data will be organized
- 4. Explain how data will be documented
- 5. Describe how quality will be maintained
- 6. Develop a strong storage and preservation strategy
- 7. Define project's data policies
- 8. Describe how data will be disseminated
- 9. Assign roles and responsibilities
- 10. Prepare a realistic budget





#### **HORIZON EUROPE**

### Open Science across the programme

Open Science Mainstreaming of open science practices for improved quality and efficiency of R&I, and active engagement of society

Mandatory immediate Open Access to publications: beneficiaries must retain sufficient IPRs to comply with open access requirements;

Data sharing as 'open as possible, as closed as necessary': mandatory Data Management Plan for FAIR (Findable, Accessible, Interoperable, Reusable) research data

- Work Programmes may incentivize or oblige to adhere to open science practices such as involvement of citizens, or to use the European Open Science Cloud
- Assessment of open science practices through the award criteria for proposal evaluation
- Dedicated support to open science policy actions
- Open Research Europe publishing platform







### **Data Management Plans (DMP)**

- Assess the need to develop a data management plan in relation to all projects awarded funding.
- If you decide that a data management plan is not needed, you must provide an explanation.\*
- Final version of the DMP delivered with the final report of the project.


### **Sponsor Requirements**

- DMP template or content requirements?
- **Storage requirements?**
- Metadata and documentation requirements?
- Publishing data openly?
- Archiving requirements?
- Which repositories are approved?
- Licensing requirements?
- Other legal requirements?




### 1. Determine research sponsor requirements

- Identify data to be collected
- 3. Define how data will be organized
- 4. Explain how data will be documented
- 5. Describe how quality will be maintained
- 6. Develop a strong storage and preservation strategy
- 7. Define project's data policies
- 8. Describe how data will be disseminated
- 9. Assign roles and responsibilities
- 10. Prepare a realistic budget



- 1. Determine research sponsor requirements
- 2. Identify data to be collected
- 3. Define how data will be organized
- 4. Explain how data will be documented
- 5. Describe how quality will be maintained
- 6. Develop a strong storage and preservation strategy
- 7. Define project's data policies
- 8. Describe how data will be disseminated
- 9. Assign roles and responsibilities
- 10. Prepare a realistic budget



### Identify data to be collected

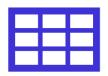




Existing data or new data?

If data is reused: What is the scope, volume, format?

How are different data sources integrated?



### **Types of Data**

What type(s) of data will be collected?

What is the scope, quantity and format of the material?

What is the total amount of data collected (MB/GB/TB/PT)?



### **Data Collection**

How, where and when will data be collected?

What resources are required?

Who is responsible for data collection?

# **Example dataset description**

Type: accelerometer output File format: .csv

**Sensor**: AX3 Axitivity File size: ~ 15 x 1 MB

Protocol: see SOP-123 in protocol Classification: green

folder

**Purpose**: measure head movement of audience and musicians


**Setting:** musical performance at a music festival on (date)

# **Administrative and Physical Data**

Important to think about how non-digital or administrative data will be managed.


Examples can include:

Applications
Forms
Field notebooks
Lab notebooks
Physical artifacts
Protocols

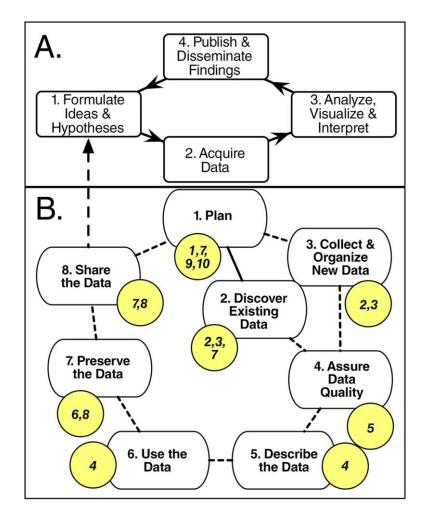


by Tim Evanson, CC-BY-SA


- 1. Determine research sponsor requirements
- 2. Identify data to be collected
- 3. Define how data will be organized
- 4. Explain how data will be documented
- 5. Describe how quality will be maintained
- 6. Develop a strong storage and preservation strategy
- 7. Define project's data policies
- 8. Describe how data will be disseminated
- 9. Assign roles and responsibilities
- 10. Prepare a realistic budget




- 1. Determine research sponsor requirements
- 2. Identify data to be collected
- 3. Define how data will be organized
- 4. Explain how data will be documented
- 5. Describe how quality will be maintained
- 6. Develop a strong storage and preservation strategy
- 7. Define project's data policies
- Describe how data will be disseminated
- 9. Assign roles and responsibilities
- 10. Prepare a realistic budget



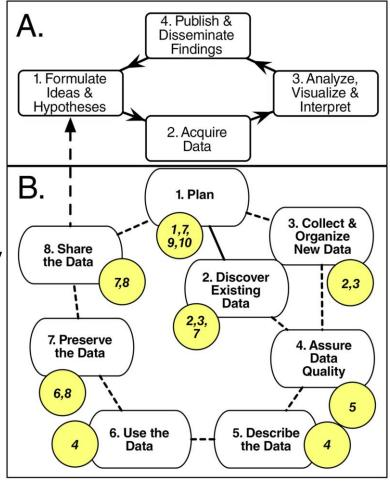
- 1. Determine research sponsor requirements
- 2. Identify data to be collected
- 3. Define how data will be organized
- 4. Explain how data will be documented
- 5. Describe how quality will be maintained
- 6. Develop a strong storage and preservation strategy
- 7. Define project's data policies
- Describe how data will be disseminated
- 9. Assign roles and responsibilities
- 10. Prepare a realistic budget




- 1. Determine research sponsor requirements
- 2. Identify data to be collected
- 3. Define how data will be organized
- 4. Explain how data will be documented
- 5. Describe how quality will be maintained
- 6. Develop a strong storage and preservation strategy
- 7. Define project's data policies
- 8. Describe how data will be disseminated
- 9. Assign roles and responsibilities
- 10. Prepare a realistic budget




- 1. Determine research sponsor requirements
- 2. Identify data to be collected
- 3. Define how data will be organized
- 4. Explain how data will be documented
- 5. Describe how quality will be maintained
- 6. Develop a strong storage and preservation strategy
- 7. Define project's data policies
- 8. Describe how data will be disseminated
- 9. Assign roles and responsibilities
- 10. Prepare a realistic budget



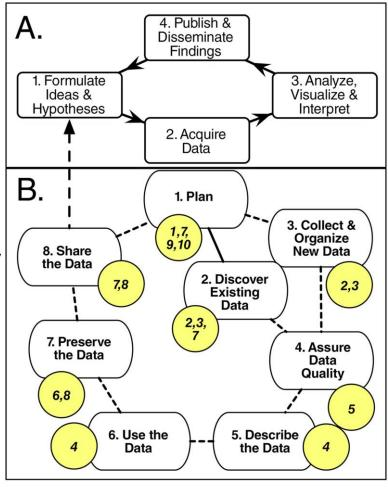
- 1. Determine research sponsor requirements
- 2. Identify data to be collected
- 3. Define how data will be organized
- 4. Explain how data will be documented
- 5. Describe how quality will be maintained
- 6. Develop a strong storage and preservation strategy
- 7. Define project's data policies
- 8. Describe how data will be disseminated
- 9. Assign roles and responsibilities
- 10. Prepare a realistic budget



- 1. Determine research sponsor requirements
- 2. Identify data to be collected
- 3. Define how data will be organized
- 4. Explain how data will be documented
- 5. Describe how quality will be maintained
- 6. Develop a strong storage and preservation strategy
- 7. Define project's data policies
- 8. Describe how data will be disseminated
- 9. Assign roles and responsibilities
- 10. Prepare a realistic budget



- 1. Determine research sponsor requirements
- 2. Identify data to be collected
- 3. Define how data will be organized
- 4. Explain how data will be documented
- 5. Describe how quality will be maintained
- 6. Develop a strong storage and preservation strategy
- 7. Define project's data policies
- 8. Describe how data will be disseminated
- 9. Assign roles and responsibilities
- 10. Prepare a realistic budget



# Upcoming sessions

#### Data organization, metadata, and documentation

Mar. 9, 9:00 AM, Zoom

### Data classification and storage selection

Mar. 11, 9:00 AM, Zoom

### Copyright and licensing

Mar. 15, 9:00 AM, Zoom


### Sharing and archiving research data

Mar. 17, 9:00 AM, Zoom


#### Finding and reusing research data

Mar. 18, 9:00 AM, Zoom

- 1. Determine research sponsor requirements
- 2. Identify data to be collected
- 3. Define how data will be organized
- 4. Explain how data will be documented
- 5. Describe how quality will be maintained
- 6. Develop a strong storage and preservation strategy
- 7. Define project's data policies
- 8. Describe how data will be disseminated
- 9. Assign roles and responsibilities
- 10. Prepare a realistic budget



- 1. Determine research sponsor requirements
- 2. Identify data to be collected
- 3. Define how data will be organized
- 4. Explain how data will be documented
- 5. Describe how quality will be maintained
- 6. Develop a strong storage and preservation strategy
- 7. Define project's data policies
- Describe how data will be disseminated
- 9. Assign roles and responsibilities
- 10. Prepare a realistic budget




# Assigning roles and responsibilities


- What are the roles of each participant in the project (not just in data management)?
- Who else outside of the project will be contributing?
- Who is responsible for data management during the project?
- Who is responsible for data management and archiving after the project is finished?
- Who will make sure the DMP is being followed?
- Who will be responsible for updating the DMP and how often?



- 1. Determine research sponsor requirements
- 2. Identify data to be collected
- 3. Define how data will be organized
- 4. Explain how data will be documented
- 5. Describe how quality will be maintained
- 6. Develop a strong storage and preservation strategy
- 7. Define project's data policies
- Describe how data will be disseminated
- 9. Assign roles and responsibilities
- 10. Prepare a realistic budget



- 1. Determine research sponsor requirements
- 2. Identify data to be collected
- 3. Define how data will be organized
- 4. Explain how data will be documented
- 5. Describe how quality will be maintained
- 6. Develop a strong storage and preservation strategy
- 7. Define project's data policies
- Describe how data will be disseminated
- 9. Assign roles and responsibilities
- 10. Prepare a realistic budget




# Prepare a realistic budget

Research Council of Norway: "A data management plan is an effective means of identifying costs associated with data management and storage, and can also help you to plan how to cover these costs."

**EC Horizon Europe**: "Costs for providing open access to (...) data are eligible and should be budgeted in the proposal."

# Prepare a realistic budget

- Are there costs associated with purchase of software or hiring a data manager?
- Will you need to purchase new hardware or equipment?
- Storage costs: How much will it cost during the project (and after!)
- Is there a cost for archiving?
- What other resources are required? (e.g. HPC, licenses, ELN, etc.)



# DMP Templates

https://www.nsd.no/en/create-a-data-management-plan/

https://dmponline.dcc.ac.uk/

# **Examples**

Digital Curation Centre - Example DMPs and guidance

**DMPOnline** – Public DMPs

Publicly available Horizon 2020 Data Management Plans:

https://phaidra.univie.ac.at/search#?page=1&pagesize=10&collection=

<u>o:1140797</u>

Liber DMP Catalogue: <a href="https://libereurope.eu/working-group/research-">https://libereurope.eu/working-group/research-</a>

data-management/plans/

# Services and tools for RDM support:

- Research support and IT staff at your faculty/institute
- Subject librarian for your discipline
- Research data management website
- Digital Scholarship Center (DSC)
   research-data@uio.no
- Norwegian Centre for Research Data (NSD, now Sikt)



# Upcoming sessions

#### Data organization, metadata, and documentation

Mar. 9, 9:00 AM, Zoom

### Data classification and storage selection

Mar. 11, 9:00 AM, Zoom

### Copyright and licensing

Mar. 15, 9:00 AM, Zoom

### Sharing and archiving research data

Mar. 17, 9:00 AM, Zoom

#### Finding and reusing research data

Mar. 18, 9:00 AM, Zoom



← Writing and publishing

Norwegian version of this page

### Digital Scholarship Center

UiO's Digital Scholarship Center (DSC) can help you take advantage of digital tools and methods in your research. We offer support with data management, visualization, digital research methods, and digital skill development.



# Research Data Management at UiO

Having proper Research Data Management (RDM) routines will help you save time, enables sharing and reuse of data, and promotes open science. However, RDM in a digital context can be challenging and complex. We offer guidance and consultation on RDM topics including:

- data management plans (DMP)
- classification and storage
- organization, documentation, and metadata
- legal questions (i.e.privacy, copyright, and licensing)
- archiving and sharing

### Digital research methods

On these pages you will find overviews and user guides on digital research methods for researchers and students. There will be information about relevant digital research methods in many subject areas.

Currently, we have information about text mining - or digital research methods for those working with text data.

#### Need advice?

Visit us at the room 230, in the 2nd floor of Niels Henrik Abels hus.

Book an appointment

 $\rightarrow$ 

Or send us an email to research-data@uio.no

# Digital scholarship communities

Interested in teaching or helping at workshops? Join us in:

- → Carpentries@UiO
- → CodeRefinery Get Involved

Do you have any suggestions for workshops or seminars or questions about the workshops? Send an email to digitalscholarship@ub.uio.no

### University of Oslo Library



 $\leftarrow$  Courses and events  $\leftarrow$  Courses  $\leftarrow$  Freestanding courses

Carpentry: Training on foundational coding and data science skills

# Carpentry: Training on foundational coding and data science skills

At University of Oslo (UiO), Carpentries workshops based on <u>Software Carpentry</u>, <u>Data Carpentry</u>, and <u>Library Carpentry</u> lessons are offered to facilitate sharing and re-using of code and data among graduates and researchers from all faculties and units.

### Open and reproducible research

More and more researchers across disciplines are preregistering their hypotheses, methods, and analysis plans before they collect or analyze the data to increase research transparency and visibility. This course will give an introduction to preregistration and a step-by-step guide on how to do it yourself.

#### Introduction to open and reproducible research

May 11, 9:00 AM, Zoom

# Preregistration on Open Science Framework (OSF)

May 19, 12:00 PM, Zoom

#### Preregistration of research studies

May 13, 9:00 AM, Zoom

# R Markdown: Writing Reproducible Research Papers with R

May 24, 9:00 AM, Undervisningsrom 1, 3rd floor Georg Sverdrups hus

### OA-publishing and research visibility

Keep copyrights to your own work by publishing in Open Access journals. Find out your research impact. The course gives you practical support in publishing process and making your research visible.

#### OA-publishing and research visibility

Mar. 23, 9:00 AM, Zoom

#### OA-publishing and research visibility

Apr. 26, 9:00 AM, Zoom

### Open Science Lunch

Open Science Lunch

Each last Thursday of the month at 12:00 we invite you to join us virtually for an online open lunch to hear about how to make your research more open. We will discuss research transparency and visibility, open publishing, data sharing, and more!

### **Upcoming**



Time and place: Mar. 31, 2022 12:00 PM-1:00 PM, Zoom, Add to calendar

Open Science Lunch: Building and running a service for sharing curated research data

Learn about how data sharing services are built and run based on an example from EBRAINS Research Infrastructure.



Time and place: Apr. 28, 2022 12:00 PM-1:00 PM, Zoom, Add to calendar

Open Science Lunch: Open your research to the public

Learn about how you can conduct open science projects in the wild based on an example from MusicLab!



### **Journal Clubs**

### Our mailing list:

https://sympa.uio.no/uio.no/subscribe/open-science-oslo

### University of Oslo

#### Welcome

Our journal club is open to both staff and students at UiO across all departments. Everyone is welcome to join us - whether you are an enthusiast, a skeptic, or a cautious explorer. Feel free to get in touch if you are interested to participate or contribute!

#### Our mission

- provide an informal and friendly platform for discussions about meta scientific topics
- help each other get familiarized with open science practices (e.g., pre-registrations, sharing data, sharing preprints, etc.)
- connect students and researchers from various disciplines who are interested in meta science.

#### **Format**

Before each meeting, we read an article on meta scientific topics, which we then discuss during the meeting. At each meeting, a different discussion leader will begin by providing a short overview of the paper and facilitate discussion throughout the meeting. Anyone can propose a possible paper or topic to present if we have not covered it already. Grab a cup of tea (coffee?) and join us! Due to the current pandemic, all sessions will be held online (Zoom) for the time being.

- Universitetet i Oslo
- sf.io/mvx54
- **Z** collection
- ? timo.b.roettger@gmail.com
- La Timo B. Roettger
- Agata Bochynska



# Thank you!

Contact us at:

research-data@uio.no

### Sources

- UiO's <u>resources for data management</u>
- FAIR <u>principles</u>
- About DMP from Nature: <a href="https://www.nature.com/articles/d41586-018-03071-1">https://www.nature.com/articles/d41586-018-03071-1</a>
- Michener, W. K. (2015). Ten Simple Rules for Creating a Good Data Management Plan. PLoS Computational Biology, 11(10): e1004525. <a href="https://doi.org/10.1371/journal.pcbi.1004525">https://doi.org/10.1371/journal.pcbi.1004525</a>
- Science Europe: <u>Practical guide</u> to the international alignment of research data management
- The Research Council of Norway: <u>Open Science</u>